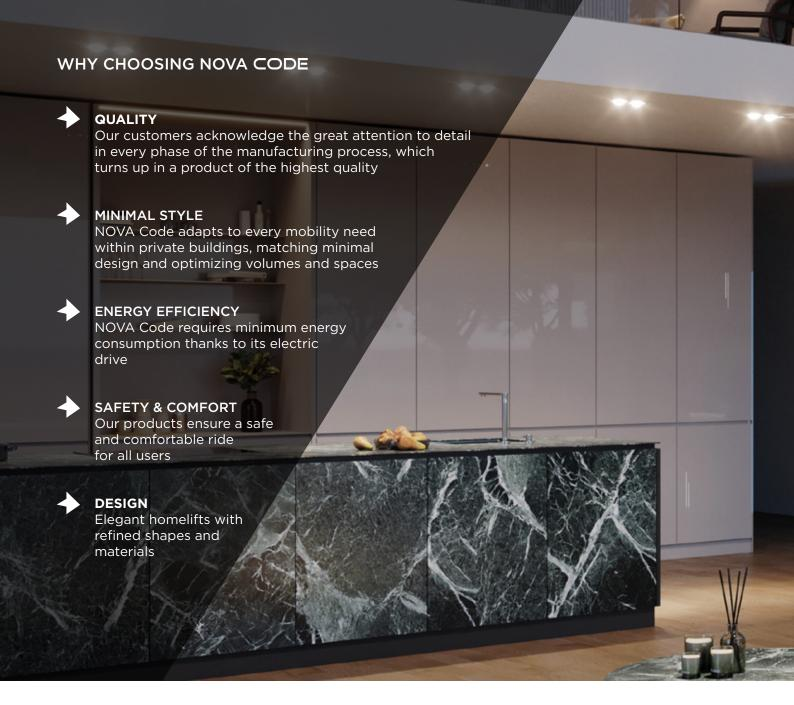


## THE NEW LIFT CODE









# WHY SHOULD YOU CHOOSE CODE?

NOVA Code is designed to improve mobility within private buildings, adapting perfectly to every need and every home environment.

It allows to overcome architectural barriers and improves the quality of life, confirming Made in Italy design.

NOVA Code homelift is meant to be installed indoor in a glazed panoramic shaft, which matches perfectly the surrounding design and furniture.

It ensures a smooth, extremely silent ride and guarantees the highest safety standards for all users.

NOVA Code is manufactured with the utmost attention to energy efficiency and environmental protection.









# MINIMAL ELEGANCE FOR MAXIMUM FUNCTIONALITY

#### **NOVA CABINLESS HOMELIFT**

Code is NOVA Elevators' innovative cabinless electric homelift, designed for indoor use in private and residential buildings. Its modern and elegant look is combined with maximum functionality, making the homelift a design furniture. Thanks to its minimal style and panoramic solutions, Code homelift becomes the true protagonist of the house.

#### **FULL-OPTIONAL**

NOVA Code is supplied fully equipped with a wide array of finishes to grant the user maximum versatility. Code standard version is equipped with touch screen display, custom lighting system, touch-sensitive handrail, smartphone app and full-glass automatic doors.

#### **SAFETY & COMFORT**

Code homelift ensures maximum comfort to all users thanks to its belt-driven system, which allows a smooth, extremely silent and vibration-free ride. It guarantees the highest safety standards, such as the anti-crush system (patent pending) with sensors installed on the platform edges.

## THE REVOLUTION FOR YOUR LIVING

## MULTI-FUNCTION TOUCH SCREEN DISPLAY

NOVA Code is equipped with a 15.6" touch screen display, which allows to select floors and manage various options such as RGBW lighting, welcome message and screen backgrounds. These selections are available even remotely with a dedicated smartphone app. In addition to that, information about the lift status, diagnostic functions and parameter changes are available for technicians and installers in a specific section protected by password.

#### **TOUCH-SENSITIVE HANDRAIL**

NOVA Code is equipped with a smart handrail, acting both as lighting element and hold-to-run function, thanks to the integrated sensing system (patent pending): the user activates the movement of the platform by approaching or leaning on the handrail after selecting the floor on the touch screen. The handrail is supplied as standard even on platforms with automatic operation (extra EU countries) as main light source for the homelift.

## FULL-GLASS AUTOMATIC DOORS

Code homelift is supplied with double panel full-glass automatic doors, perfectly matching the environment thanks to the panoramic glazing. They are equipped with quiet motors integrated in the door frame, which offer a space-saving solution.









## **NOVA CODE**

## **FINISHES**

#### NOVA Code configuration with:

- Transparent glass on doors and panoramic shaft
- F12PPS skinplate stainless steel-effect for the central column
- White painted aluminum handrail
- 13332 PVC White Marble floor
- RAL 9007 painted panoramic shaft






#### NOVA Code configuration with:

- **Smoked grey** glass on doors and panoramic shaft
- RAL 1019 painted central column
- Black anodized aluminium handrail
- 13002 PVC Silver Concrete floor
- RAL 1019 painted panoramic shaft

#### NOVA Code configuration with:

- Smoked bronze glass on doors and panoramic shaft
- Polished stainless steel central column
- Bronze anodized aluminium handrail
- 42292 PVC Charcoal Slate floor
- RAL 9010 painted panoramic shaft



## SKINPLATE For central column



Al Optical white



**DT63**Fabric beige



**A4** Milk white



**DT65** Fabric grey



PPS10 Marble



**L4SMA** Bronze



**A90GTA** Canvas



**F12PPS** St. steel look



**N1** Light grey



**N3PP** Glossy black

## STAINLESS STEEL For central column



Polished stainless steel



Brushed stainless steel



Linen stainless steel




Champagne polished st. steel



Gold polished stainless steel

## **PVC FLOORS**



**13332** White Marble



**13002** Silver Concrete



**13022** Beton Concrete




**13082** Gravel Concrete



**42292** Charcoal Slate


## PAINTING Texturized finish - For central column, panoramic shaft and mechanics side



RAL 9003 Signal white



RAL 9006 White aluminium



RAL 9010 Pure white



RAL 9007 Grey aluminium




RAL 1013 Pearl white



Fine 4213 Micaceous iron




RAL 1019 Grey beige



RAL 7016 Anthracite grey



RAL 8017 Chocolate brown



RAL 9005 Deep black

## **OPTIONAL PAINTING**

All K7 RAL colours and special colours (ex. Gold, Bronze, Corten...) available upon request.

## **NOVA CODE**

## FULL-OPTIONAL CONFIGURATION

Painted metal panoramic shaft

Full panoramic glazing up to floor levels with selection of glass

Column with touch screen display and touch-sensitive handrail

Compact mechanics (patent pending) cover Touch-sensitive, illuminating handrail (patent pending)

Full-glass automatic double swing doors at landings



Touch screen display with options management 5 cm pit. Code can also be placed directly on the floor with 5 cm step

Anti-crush system with safety sensors on platform edges (patent pending)

**PVC** floor

RGBW side lighting

Touch-sensitive call at landings



## SPACE OPTIMIZING HOMELIFT

NOVA Code is designed to minimise footprint and requires only 5 cm pit. It integrates all mechanical and electrical components inside the central column and in the shaft. There is no need for external cabinets positioned at the side of the entrance or near the lift. In this way NOVA Code is non-invasive and enhances any installation context.

#### **SCENIC LIGHTING**

Light is the true protagonist of NOVA Code, thanks to the arrangement of different light sources. Two cuts of light are positioned on the corners of the central column, as well as LED lights installed on the handrail. LED strips on the sides project light onto the back wall and into the shaft. Possibility to change colours and intensity.

## TOUCH-SENSITIVE CALL AT LANDINGS

NOVA Code is equipped with an innovative touch-sensitive call system at landings: place the hand on the square opaline frame on the upright to activate the lift call.



## NOVA CODE TECHNICAL DATA

## HOMELIFT

Compliance to directives	Machine Directive 2006/42/CE				
Duty load	300 - 400 kg / 5 people max				
Speed	0,15 m/s - 0,30 m/s outside EU				
Maximum travel	12 mt				
Number of stops	Up to 5				
Entrance	Single, through car, adjacent or triple (not on the same floor)				
Operation	Hold-to-run (EU) and automatic (outside EU)				
Drive	Brushless electric motor with counterweight				
Power supply	One-phase 230 V, 50-60 Hz				
Hedroom	min. 2350 mm				
Pit	min. 50 mm. Code can be placed directly on the floor with 5 cm step				

### **PLATFORM**

Column height	1950 mm with RGBW side lighting
Control panel	15,6" touch screen display
Safety	Emergency operation in case of power failure - Safety gear Double motor brake - Electrical locks on landing doors - Overspeed governor - Anti-crush system with sensors on platform edges Overload sensor - Emergency light - Alarm

## LANDING DOORS

Automatic landing doors	Full glass double panel swing doors (glass colour to be selected)
Door width	Min. 600 mm - Max 900 mm
Door height	2000 mm

## **SHAFT**

Panoramic shaft	Painted metal with glass options
Shaft cladding	Interior flush glass - Blind metal panels
Mechanics side cladding	Painted metal panels

## DIMENSIONS (mm)

Side mechanics (width x depth)		Back mechanics (width x depth)			
Platform	Shaft	Doors	Platform	Shaft	Doors
600x800	900x900	600x2000	800x600	900x900	600x2000
800x800	1100×900	700x2000	800x800	900x1100	600x2000
1000x800	1300×900	900x2000	800x1000	900x1300	600x2000
800x1200	1100×1300	700x2000	1200x800	1300×1100	900x2000
1000x1000	1300×1100	900x2000	1000x1000	1100x1300	800x2000
1000x1200	1300×1300	900x2000	1200x1000	1300x1300	900x2000
1000x1300	1300x1400	900x2000	1300x1000	1400×1300	900x2000
1100x1400	1400x1500	900x2000	1400x1100	1500x1400	900x2000





THE NEW LIFT CODE



For over 30 years NOVA Elevators and Govoni's family have been committed to ensuring quality and attention to detail in over 1000 projects entrusted by our customers every year in over 30 Countries worldwide.

NOVA Elevators has always operated with professionalism, experience, determination and skill: our best combination **to produce quality**.



NOVA S.r.l. Via G. Galilei, 116/c 40014 Palata Pepoli - Crevalcore (Bologna) - Italy Tel. +39 051 985330

E-mail: info@nova-elevators.com

#### www.nova-elevators.com









Member of









#### FOLLOW US!









